# **PRODUCT SHEET**



Amma takes its origin in the word "massage" as represented by two Chinese characters, AN and MO, meaning "calm through touch."

## PRODUCT NO.

DESCRIPTION	тми		ТИВ	
	BAMFRB00T-XX		BAMFRB00N-XX	
<b>THERMOMASSEUR (TMU)</b> Hydro-thermo massage • Air jet system		\$		
Jets			45	
1 heated backrest & headrest				Included
MiaPlus <sup>®</sup> Control				Included
Geysair®				Included
AromaCloud <sup>®</sup> * BAROMAC			\$	
Illuzio Chromatherapy BCHRO6		\$		
<b>TUB</b> Soaker			\$	
AromaCloud®* BAROMAC	:		\$	
Illuzio Chromatherapy BCHRO6			\$	
WarmTouchShell® BWTS			\$	
DOT control		Included with therapy		
FEATURES				
Installation type			Drop-in & A	lcove (3 walls)
No. of bathers	•	Inverted V		1
US gallons	50	Armrests		2
Imp. gallons	41	Grab bars (color match) 2		2
Raised seat	1			
STANDARD COLOR				
White 01 Biscuit 02				Included
TOTAL PRICE \$				

#### **OPTIONS (UPCHARGE APPLICABLE)** COLOR \$ Gray 05 CONTROL (TMU only) MiaMulti<sup>®</sup> BMIAM2-XX \$ MULTIFIT SJ-1 SKIRT BSJ1 White 01, Biscuit 02 \$ \$ Gray 05 \$ \$ CLEAR ACRYLIC GRAB BARS BGBG10-XX With Chrome 07 or Brushed Nickel 09 inserts \$ INTE-GRATED 16" x 35" WASTE & OVERFLOW BOVER16-XX **BOVERIN-XX** Chrome 07 \$ \$ White 01, Biscuit 02 \$ \$ Brushed Nickel 09, Polished Nickel 10 \$ \$ Oil-rubbed Bronze 11 N/A \$ Black Chrome 12, Matte Black 19, Satin Brass 18 N/A \$ TILE FLANGE (specify right or left) Ordered with bath (not installed) BTILEN \$ Factory-installed. Right BTILER, Left BTILEL, \$ Special installation BTILEO IF REQUIRED BY CONSTRUCTION CODE OR INSTALLED WITH ITD Brass waste & overflow kit\*\* BDRCOB \$ Brass waste kit\*\* BDRCB \$ 16" x 35" Cable driven Brass waste & overflow kit BOVERBR-XX \$

\* The AromaCloud® is built into the deck.

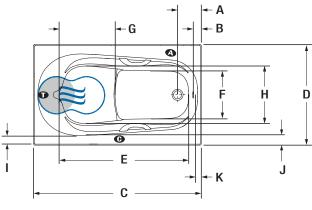
\*\* When ordered with integrated waste & overflow.

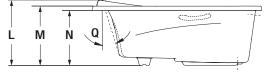


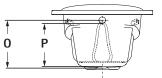
## **AMMA** 6036

## INSTALLATION

When tile flange is added, the AromaCloud<sup>®</sup> will automatically be installed on the opposite side of the flange.









#### Grab bar (included)



LETTER	DESCRIPTION	MEASURE
А	Outside edge to center drain	8 1/2"
в	Outside edge to overflow	2 1/2"
с	Total length	60"
D	Total width	36"
E	Bathing well length	46"
F	Bathing well width at foot area	17 1/8″
G	Raised seat length	20"
н	Raised seat width	20 5/8"
I	Deck width (narrowest point)	3 1/8"
J	Deck width (widest point)	4 1/8"
к	Deck width at drain end	2"
L	Total height to headrest	23 1/4″
м	Height from bottom of tub to top deck	21″
N	Height from bottom of tub to bottom of lip	19 1/2"
0	Height from drain to center of overflow	17"
Р	Maximum water level	15 3/8"
Q	Slope of backrest	18°

 AromaCloud<sup>®</sup> position
Control position when factory-installed (Mia<sup>®</sup> or DOT) Turbine position (TMU)
Indicates heated backrest (TMU)
Indicates WarmTouchShell<sup>®</sup>

position (TUB)

### TECHNICAL SPECIFICATIONS

Hot water supply required	Should be 70% of water capacity of TUB or greater.	
Turbine	Access to the pump must be at least 18" x 22". <b>Standard connection is 20 A. 120 V, 60 hz</b> , dedicated line with a Ground-Fault Circuit Interrupter (GFCI). <b>For any additional option</b> , <b>a second line is needed 15 A. 120 V, 60 hz</b> , dedicated line with a GFCI. Air vent necessary: $2^{\circ} \times 4^{\circ}$ minimum.	
Our products mus	the installed by certified professionals only and according to our Owner's Manual as well as federal	E

Our products must be installed by certified professionals only and according to our Owner's Manual as well as federal, provincial/state and local building codes and regulations (www.bainultra.com/documentation/documentation).

Approx. shipping weight	142 lbs			
Turbine power	550 W			
Air heater	600 W			
WARRANTY				
Controls-LED-Geysair*	5 years			
Bath & turbine*	20 years			
* Some restrictions apply   www.bainultra.com/warranty				



The specifications shown indicate the outer edge dimension and the inside bathing capacity dimension measured at air jets' height. The manufacturer accepts a 1/4" [0.64 cm] variance. There are variations on each product and specifications are subject to change as we improve upon our product as required. The dimensions needed for site preparation and structure building will differ. BainUltra® assumes no responsibility for preparatory work done prior to the product being on site.